

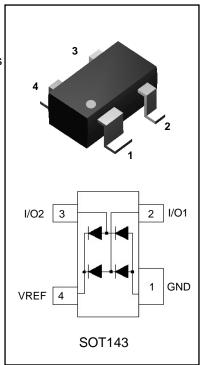


Low Capacitance Diode Array

This diode array is configured to protect up to two data transmission lines acting as a line terminator, minimizing overshoot and undershoot conditions due to bus impedance as well as protect against over-voltage events as electrostatic discharges

SPECIFICATION FEATURES

- Maximum Capacitance of 5.0pF at 0Vdc 1MHz Line-to-Ground
- Maximum Leakage Current of 1µA @ VRWM
- Industry Standard SMT Package SOT143
- IEC61000-4-2 Full Compliance; 15kV Air, 8kV Contact
- 100% Tin Matte finish (LEAD-FREE PRODUCT)



APPLICATIONS

- USB 2.0 and Firewire Port Protection
- LAN/WLAN Access Point terminals
- Video Signal line protection
- I²C Bus Protection



MAXIMUM RATINGS Tj = 25°C Unless otherwise noted

Rating	Symbol	Value	Units
Peak Pulse Current (8/20µs Waveform)	I _{PPM}	24	А
Rectifier Repetitive Peak Reverse Voltage	V_{RRM}	70	V
Operating Junction Temperature Range	ТЈ	-55 to +125	°C
Storage Temperature Range	T _{stg}	-55 to +150	°C
Soldering Temperature, t max = 10s	TL	260	°C





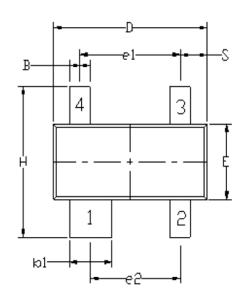
ELECTRICAL CHARACTERISTICS Tj = 25°C unless otherwise noted

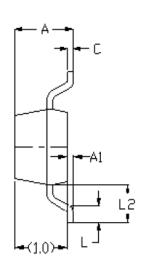
Parameter	Symbol	Conditions	Min	Typical	Max	Units
Reverse Stand-Off Voltage	V _{RWM}				70	V
Reverse Breakdown Voltage	V_{BR}	Ι _{BR} = 50μΑ	85			V
Reverse Leakage Current	I _R	V _R = 70V			1	μΑ
Clamping Voltage (8/20µs)	V _{FC}	$I_{pp} = 1A$			1.5	V
Clamping Voltage (8/20µs)	V _{FC}	I _{pp} = 10A			3.3	V
Clamping Voltage (8/20µs)	V _{FC}	I _{pp} = 24A			7	V
Off State Junction Capacitance	Cj	0 Vdc Bias f = 1MHz Between I/O pins and GND			5	pF
		0 Vdc Bias f = 1MHz Between I/O pins			3	pF





PACKAGE DIMENSIONS - SOT143





DIMENSIONS							
SYMBOL	INCHES		M]L]METERS				
	MIN	MAX	M]N	MAX			
Α	1	0.043	-	1.09			
A1	0.001	0.003	0.025	0.09			
В	0.015	0.018	0.370	0.455			
b]	0.031	0.033	0.780	0.840			
С	0.004	0.006	0.107	0.140			
D	0.110	0.118	2.8	3.0			
Ε	0.047	0.055	1,20	1.40			
ei	0.071	0.079	1.80	2.00			
€2	0.065	0.069	1.650	1.750			
Н	0.087	0.098	2.20	2.49			
L	0.010	0.014	0.265	0.365			
L5	0.024	0.027	0.60	0.68			
S	0.018	0.022	0.450	0.550			